

JDRF One Walk Boston Saturday, October 1, 2016

The funds and support raised by JDRF One Walk—our flagship fundraising event and the largest type 1 diabetes (T1D) event in the world—help us turn Type One into Type None. Your dedication inspires us and we know that, with your support, we will reach our goal of raising more than \$1.3 million at this year's Walk! We look forward to Walk Day where we can celebrate your commitment and the strength of the T1D community.

Before The Walk

- We HIGHLY encourage <u>all</u> Walkers to pre-register online at <u>walk.jdrf.org/boston2016</u>. Not only does this make Check-In go more smoothly, it allows you to get to the fun and not wait in line.
- You can mail in gifts to the JDRF office before the Walk or drop by the office at 60 Walnut Street,
 Wellesley Hills, MA 02481 (we'd love to see you and thank you in person!). Be sure to read the enclosed
 Walk Donation Tips Sheet. Turning in funds earlier is another great way to ensure a speedy check-in
 process on Walk Day!
- Walk Day Bag Policy: The police will be strongly enforcing a policy where no bags can be left at the DCR Hatch Shell while you are on the Walk route. Please be prepared by only bringing bags you can walk with (small backpacks, cross-body purses, fanny packs, etc.).

Walk Day Schedule

9:30 a.m. Check-In Opens10 a.m. Welcome Remarks

10:30 a.m. Walk Starts

11:30 a.m. Light Refreshments Served and Entertainment

When You Arrive

All teams and individual walkers are to proceed to the Check-In Area upon arrival. Please see the enclosed map to get acquainted with the site. If you have a t-shirt to enter in the Most Creative Team T-Shirt Contest, please turn it in at Check-In.

- V1P Check-In: If you have personally raised more than \$1,000, you are a V1P (Thank you! You rock!) and there will be a designated Check-In line just for you! This is our way of making Walk Day a little bit easier for our top fundraisers. You will also pick up your V1P lanyard here for exclusive access to our V1P Tent.
- General Check-In: If you have pre-registered online and have gifts to turn in, donations should be counted and sealed in a completed Walker Collection Envelope. An accurate total of money contained in the envelope must be clearly written on the outside of the envelope. Every walker turning in funds should turn in their own separate envelope. This helps us make sure the proper walker is credited. It is extremely important that Walker Collection Envelopes are filled out completely and accurately. Walker Collection Envelopes will be available at the Registration Tables near the Check-In Tent. Please be sure to read the enclosed Walker Collection Envelope Instruction Sheet for more details on how to fill out your envelope.
- Unregistered Walkers: We would like to collect basic information for everyone attending JDRF One
 Walk. If you or members of your team have not registered, please proceed to one of our Registration
 Tables to complete a Walker Collection Envelope. If you are turning in donations, please clearly write on
 the outside of the envelope the total amount enclosed and proceed to Check-In. If you have no money to
 turn in, please hand your completed envelope to a volunteer greeter.

• **Get a T-Shirt Ticket at Check-In:** Did you personally raise \$100 or more for JDRF? Thank you for your support! Be sure to get a t-shirt ticket at Check-In and pick up your t-shirt at the T-Shirt Tent.



Food and Refreshments

- While we provide as many refreshments as possible, thanks to our in-kind partners, please understand
 that we have a limited quantity of food and beverage available and we are not able to meet all dietary
 needs. We ask that you please come prepared in order to enjoy the activities of the day.
- Please be sure to thank the FOX25 team who will be joining us at Water Stop #1.
- There is an additional option for purchasing refreshments at the Charles River Bistro on the Esplanade, just off the banks of the Charles River lagoon.

Walk Route

Our Walk Route will once again be limited to the Boston side of the Charles River Esplanade. We will be offering a shorter Family Friendly route option again this year. Please see the enclosed route map for details and remember to follow the JDRF signs. Volunteers will also be in place to help you navigate the Walk route.

Entertainment and Activities

- Sponsor Tents and Vendor Tables will be open before and after the Walk. This year
 we'll be joined by fantastic partners including Omnipod, Jannell Ford of Hanover,
 Sanofi Diabetes, Animas Corporation, Medtronic, Novo Nordisk, and TrialNet.
 - Be sure to stop by the Omnipod tent to meet Toby the Turtle™ and participate in the "Try on a Demo Pod" Challenge. Insulet Corporation will make a donation to JDRF for each walker who participates and tries on the non-functioning demo Pod! Your whole squad can try the Pod!
- The Activities Tent is the place to be... Stop by in the morning for face painting, temporary tattoos, and JDRF One Walk eye black. Take a photo complete with fun props, and then post it on your favorite social media site using #JDRFOneWalk #Boston.
 - New this year! Head over to the Jannell Ford Tent next door to sign your name or write a message of hope on a Ford vehicle.
 - Also new this year: Grab a Sharpie and complete a walk bib to let everyone know what or who motivates you to walk.
- Visit our New Family, JDRF Information, and Advocacy Tent to learn more about JDRF, our research efforts, and how you can become involved locally.
 - If this is your first Walk, be sure to pick up your New Family Drawstring Backpack here and enter our drawing to win Boston Celtics tickets!
 Special thanks to Lilly Diabetes, JDRF One Walk National New Family Sponsor.
 - Bandanas for our T1D Walkers: JDRF is motivated by the millions of children and adults challenged by T1D every single day. We celebrate your strength and the sense of hope and empowerment that Walk Day brings, and invite you to pick up a special "T1D Looks Like Me" bandana.
- For our V1Ps, you and a guest are invited to the V1P Tent for an exclusive meet and greet with the FOX25 team. Also featured in the V1P tent will be special giveaways and other surprises!
- Walk Day entertainment will be provided by the New England Revolution, Sean Doherty of Greater Boston Media, The Movement @ Berklee, Emerson College dancers, and a magician. We are also excited to welcome a member of the New England Patriots cheerleading team!








Walker Collection Envelope Instructions:

- If you have Walk gifts to turn in, donations should be counted and sealed in a completed Walker Collection Envelope. An accurate total of money contained in the envelope must be clearly written on the outside of the envelope. Every Walker turning in funds should turn in their own separate envelope. It is extremely important that Walker Collection Envelopes are filled out completely and accurately.
 - o Collection Envelopes will be available at the Registration Tables near the Check-In Tent.
- Please be sure to complete the following information on your Walker Collection Envelope:
 - Complete Walker Contact Information and Team Name
 - Amount Enclosed
 - Waiver Signature



IMPORTANT: Information pertaining to cash/check Walk donations!

- Cash and checks that have not been received by JDRF prior to Walk Day but have been entered into your Participant Center will temporarily disappear from your Participant Center and fundraising piggy bank on Monday, October 3 to avoid us counting them twice.
- Immediately following the Walk we'll begin entering all money turned in on Walk Day and expect to be finished within four weeks. Once complete, the donations you turned in on Walk Day will appear on your fundraising page as confirmed donations.

Walk Donation Tips

- Encourage your donors to visit your personal or team page to make a gift online.
- Don't hold onto your Walk donations until Walk Day! Send checks or money orders—no cash, please—to JDRF at 60 Walnut Street, Wellesley Hills, MA 02481.
- Download a Walker Collection Form from your Participant Center to track the gifts you are submitting.
- Write the team name and walker name on each check and/or money order you turn in. This helps ensure all Walk donations are posted to the correct team and/or walker!

- Convert your cash into a more secure check or money order before turning it in.
- Be sure checks and money orders have the donor's name and address on them.
- We are required by the IRS to send an acknowledgement letter for gifts of \$250 and above; we need the donor's address to do so. For checks under \$250, their cancelled check is their receipt.
- If the donor address is absent, the acknowledgement letter will be sent in care of the walker or team captain so you may forward it on to the donor.

Incentive Prizes and Awards

- If you raise \$250 or more you will qualify for our fundraising rewards program featuring a variety of branded JDRF items at each giving level. All qualified participants will receive a gift catalog via email within 10 weeks post-Walk.
- If you do not wish to receive a catalog, please log in to your Participant Center to opt out of the fundraising rewards program.
- Please note: Any funds submitted within four weeks after Walk Day are included in qualifying totals for
 individual fundraising awards. Of course, funds raised after this date will help us to increase the
 amount of money we are able to direct toward research that will bring us closer to a world without
 type 1 diabetes. Kindly note, team totals and general team donations are not applied to the incentive
 program.

SAVE THE DATE:
Awards Ceremony and T1D Community Event
Sunday, December 11, 2016 • 2 p.m.
Reebok World Headquarters • Canton, MA



JDRF ONE WALK BOSTON DIRECTIONS AND PARKING INFORMATION

We strongly encourage all walkers to use public transportation on Walk Day.

- Take the Red line to the Charles/MGH station: Walk over the footbridge to Storrow Drive and proceed to the DCR Hatch Shell.
- Take the Green line to the Arlington station: Take a left onto Arlington Street, a left onto Beacon Street, turn right onto David E. Mugar Way, and cross over Storrow Drive using the Arthur Fiedler Footbridge.

There is no parking available at the DCR Hatch Shell. Should you choose to drive, please be prepared to park at one of the suggested nearby parking garages.

<u>Boston Common Garage:</u> Located underneath the Boston Common, the entrance is located on Charles Street directly across from the Public Garden. To walk to the DCR Hatch Shell from the garage, turn right onto Charles Street, turn left onto Beacon Street, turn right onto David E. Mugar Way, and cross over Storrow Drive using the Arthur Fiedler Footbridge.

- From 93 North: Take 93 N to Exit 22. At Exit 22, turn left onto ramp (Chinatown/South Station). Bear left onto Surface Road (Surface Artery), turn right onto Kneeland Street. This road becomes Stuart Street. Turn right onto Charles Street. The garage entrance will be on your right.
- From 93 South: Take 93 S to Storrow Drive exit and go west on Storrow Drive. Get in the left lane and take the Back Bay/Copley Square exit (this is a left exit). Take a left at the light and take your first right onto Arlington Street. Proceed through set of lights. At second light, take a left onto Boylston Street. Go straight through lights and at second light, take a left onto Charles Street. The garage entrance will be on your right.
- From the Mass Pike: Take the Mass Pike Eastbound to the Prudential exit. Stay right for Copley Place. Continue on Stuart Street and take a left onto Charles Street. The garage entrance will be on your right.

For more information on the Boston Common Parking Garage, please visit their website at: http://massconvention.com/about-us/boston-common-garage.

LAZ Storrow Drive Lot and Charles Street Lot: Formerly the private Mass Eye and Ear parking lots, these lots are public on nights and weekends. Parking costs \$10 per day. To walk to the DCR Hatch Shell from the lots, take a left onto Charles Street, and then follow the signs for the Charles River Esplanade which will take you along Storrow Drive to the DCR Hatch Shell.

- From 93 North: Take 93 N to Exit 26 Storrow Drive. Keep right at the fork and continue following signs for MA-3 N/MA-28 S/Storrow Drive and merge onto MA-3 N. Take the MA-3 N exit toward Government Center/Kendall Square.
 - Storrow Drive Lot (NON Handicap Accessible): Stay in the left lane on Storrow Drive (West).
 Entrance to parking lot is immediately before approaching Government Center/Kendall Square Exit ramp.
 - Charles Street Lot (Handicap Accessible): Proceed through the lights under (T) station; take a
 hard left reversing direction under the (T) station. Parking lot is located off the ramp to
 Storrow Drive (West).
- From 93 South: Take 93 S to Exit 26 (MA-3 N/MA-28 S/Storrow Drive). Merge onto MA-3 N and take the MA-3 N exit toward Government Center/Kendall Square.
 - Storrow Drive Lot (NON Handicap Accessible): Stay in the left lane on Storrow Drive (West).
 Entrance to parking lot is immediately before approaching Government Center/Kendall Square Exit ramp.
 - Charles Street Lot (Handicap Accessible): Proceed through the lights under (T) station; take a
 hard left reversing direction under the (T) station. Parking lot is located off the ramp to
 Storrow Drive (West).
- From the Mass Pike: Follow I-90 East (Mass Pike) toward Boston. Take Exit 18 Allston/Cambridge (a left lane exit). After toll plaza, keep to the right following signs for Cambridge. Keep right, go straight through first traffic light and turn right at second traffic light. Take Storrow Drive (East) toward downtown Boston. Take Government Center/Kendall Square exit.
 - Storrow Drive Lot (NON Handicap Accessible): Stay in the left lane on Storrow Drive (West).
 Entrance to parking lot is immediately before approaching Government Center/Kendall Square Exit ramp.
 - Charles Street Lot (Handicap Accessible): Proceed through the lights under (T) station; take a
 hard left reversing direction under the (T) station. Parking lot is located off the ramp to
 Storrow Drive (West).

For more information on the LAZ Parking Lots, please visit their website at: http://boston.lazparking.com/?np_lot=storrow-drive.



JDRF One Walk Boston Saturday, October 1, 2016 **DCR Hatch Shell**

Walk Day Schedule

9:30 a.m. Check-In Opens

Welcome Remarks 10 a.m.

10:30 a.m. Walk Starts

11:30 a.m. **Light Refreshments Served**

Entertainment

Elite Partners









Gold Sponsor

Beach Ball and Car Wrap Sponsor

Media Partner







Water Stop Sponsor













Special Thanks























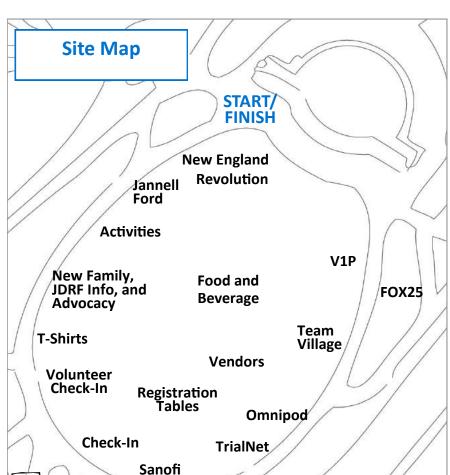








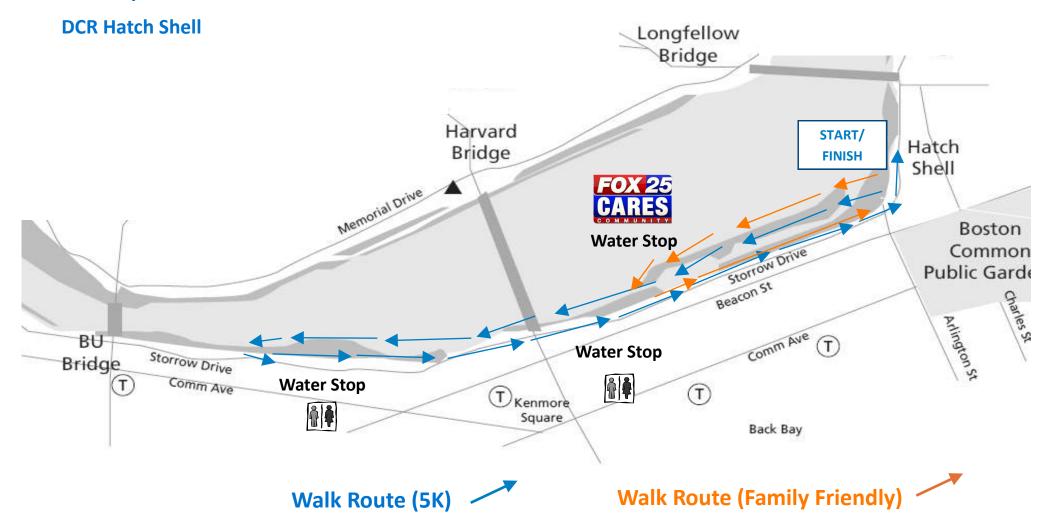






JDRF One Walk Boston

Saturday, October 1, 2016





Walk Day Policies

In order to promote a safe and fun event designed to raise funds for JDRF and comply with the state's requirements for our use of this public space, the New England Chapter has developed the following policy.

Walk Day Team Placement

- Walk Team Tents will be awarded to the Top 10 Fundraising Teams.
 - The 10 teams who have raised the most funds as of Wednesday, September 28 at noon will be selected for this honor. Please note: Only gifts that are accounted for in your online Walk Participant Center will be included in your fundraising total. If you have outstanding checks or cash, make sure to enter them as Unconfirmed Gifts in your Participant Center before this date. And, be sure to bring those gifts with you on Walk Day or mail them to the office.
- Team Tents are to be used as a meeting or gathering place for Walk teams.
- Team Tents can be decorated and be used to serve food to team walkers.
- Please see the enclosed site map for the location of Team Tents.
- Team Captains are responsible for turning in all donations at the Check-In Tent before they start walking
- Team Tents will not be guarded while walkers are on the route. No items are to be left at or inside Team Tents.

General Policies

- Without specific approval of the New England Chapter office, JDRF walkers and other attendees of the event cannot:
- Solicit additional funds for Walk Teams through the sale of items, such as bracelets, etc.
- Distribute information from a diabetes or other corporate vendor. No independent vendors or clubs can utilize Team Tents or Tables for soliciting purposes.
- Collect names, emails or mailing information from any JDRF walkers outside of collecting funds for the Walk.
- Drive on the DCR Hatch Shell circle during Walk Day.
- Make use of tents/tables that have not been designated as your team's tent/table.

If you have any questions, please contact the JDRF office at 781-431-0700 or email Lauren Shields at Ishields@jdrf.org.

We're the make things happen type

...and you play the most important part!

Thanks to your continued support, JDRF is the most influential private funder of type 1 diabetes (T1D) research in the world and has invested more than \$2 billion in T1D research funding. In fact, for every \$1 given to JDRF locally, \$2.55 comes back to Massachusetts in local research grants. JDRF is a significant contributor to the greater Boston economy, sponsoring \$40 million in active research grants awarded to 47 projects in the Boston area. To learn more about the impact your efforts are making on T1D research, visit www.jdrf.org/research.



Together, we can walk to the finish...and turn Type One into Type None.